

## Foodnected Ecological Footprint: meat production in smallholder farms, dehesas, Extremadura, Spain

We set out to calculate the Ecological Footprint of meat (beef, lamb/sheep, pork) produced on nine smallholder farms in Extremadura, Spain. Our aim was to shed light on the environmental pressures due to local cultural practices of extensive farming systems within the dehesa ecosystem. The study showed that for all three types of meat the product had a significantly lower Ecological Footprint than the national average, highlighting the benefits of conservation and regenerative farming practices.

## THE FARMS & THEIR PRODUCTIONS



Concha Salquero

We're using the Ecological Footprint method to measure how much of the planet's natural resources are required to produce a kilo of meat and make it available to consumers.



# **Ecological Footprint**

The Ecological Footprint is a method created by <u>Global Footprint Network</u> to measure human demand on natural capital. In this context, we're using it to measure how much of the planet's natural resources are required to produce a kilo of meat and make it available to consumers.

Biocapacity is the other side of the ecological balance sheet. It tracks the natural assets available to us, and their productivity. Please note the BC side of the equation is not calculated here.



## [EF greater than BC] = Ecological deficit



[EF smaller than BC] = Ecological reserve

## Calculating a farm's Ecological Footprint: a new perspective

This assessment is among the first to be applied at the whole farm level to quantify both the carbon emissions and the land appropriation due to the production and consumption of each type of meat studied. It's also the first to quantify the positive impacts of land preservation and land stewardship practices, reflecting the contribution that they make to the biocapacity of the dehesa ecosystem. Tree cover, for example, contributes to ecosystem maintenance and biodiversity, and therefore has a positive Footprint; while direct seeding and rotational grazing have regenerative benefits.

The process begins by quantifying all inputs necessary to run an entire farm – this includes everything from the land needed to raise livestock, to the food needed to feed a worker, to carbon emissions taking products to market. Once the farm's total net Footprint has been calculated, we allocate a share of it to the output of producing 1kg of beef, lamb/sheep or pork versus all other outputs. Tree cover contributes to ecosystem maintenance and biodiversity, and therefore has a positive Footprint; while direct seeding and rotational grazing have regenerative benefits.



Alliance for Mediterranean Nature & Culture Foodnected Ecological Footprint: Meat Products

We do this by comparing the numbers of kilocalories in each unit of each of the farm's output products – so if, for example, half the total calories produced on a farm are from beef, 50% of that farm's Footprint is allocated to beef. In the case of bovine animals, we also incorporate the  $CO_2$  emissions from enteric fermentation and manure for each kilogram of beef.

Finally, we calculate an average Ecological Footprint value for each type of meat, and compare them with national averages.

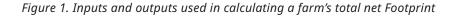
#### **Dehesas: regenerative farming practices**

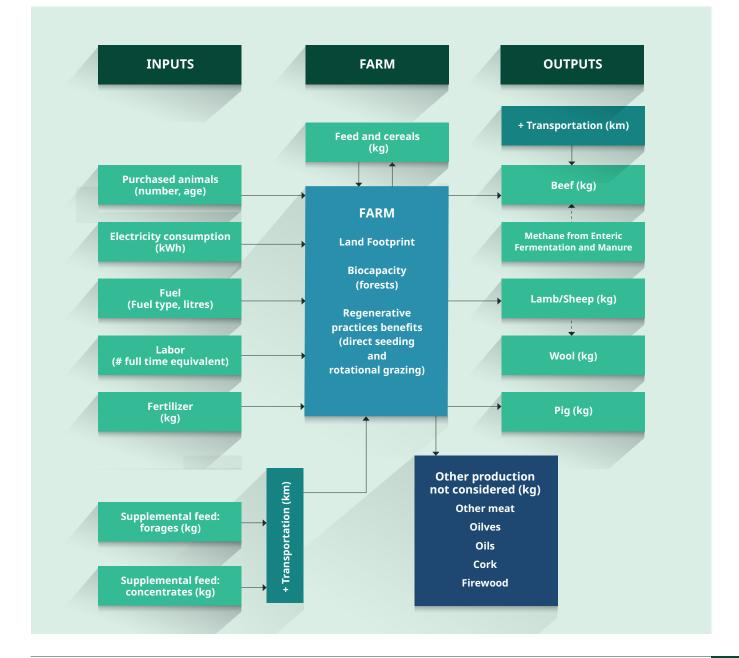
The farms in this study employ traditional management methods which bring clear biocapacity benefits:



**Rotational grazing:** rotating livestock between multiple paddocks to graze for short periods of time allows grazed areas to recover. This improves soil health, increases forage productivity and improves animal health. It also reduces erosion and boosts soil organic carbon sequestration.

**Direct seeding:** by dispersing forage seeds in native pastures without tilling the soil, disturbance is minimized. As with rotational grazing, this reduces erosion and improves soil health.





Alliance for Mediterranean Nature & Culture Foodnected Ecological Footprint: Meat Products

# Results

### **Beef: Ecological Footprint drivers**

32.7%

Greenhouse gas emissions from fermentation and manure



1KG

**60**qm<sup>2</sup>

1KG

Cropland (purchased fertilisers and feeds plus on-farm land appropriation)



Average Footprint of 1kg of beef

(without biocapacity benefits of land conservation/stewardship)



National average, Spain

**Average Footprint** of 1kg of beef (with biocapacity benefits of land conservation/stewardship)

Ugm<sup>2\*</sup> Dehesas.

Extremadura

**60**gm<sup>2</sup> National average, Spain

Producing beef using the methods employed in the dehesas requires

> less of the planet's biocapacity than the national average.

\*Footprint is expressed in global square metres (gm<sup>2</sup>), representing the area of bioproductive land required to produce 1kg of beef.


drivers 33.9%

Lamb/sheep: Ecological Footprint

Cropland (purchased fertilisers and feeds plus on-farm land appropriation)



Grazing land



Producing lamb/sheep using the methods employed in the dehesas requires

Extremadura



less of the planet's biocapacity than the national average.

representing the area of bioproductive land required to produce 1kg of lamb/sheep.

**Pig: Ecological Footprint drivers** 



Cropland (purchased fertilisers and feeds plus on-farm land appropriation)





of 1kg of pig

Average Footprint

(without biocapacity benefits of







1KG

(with biocapacity benefits of land conservation/stewardship)



Producing pig using the methods employed in the dehesas requires



less of the planet's biocapacity than the national average.

\*Footprint is expressed in global square metres (gm²), representing the area of bioproductive land required to produce 1kg of lamb/sheep.



www.mednatureculture.org www.footprintnetwork.org







Prepared by:

average, Spain



Funded by:





\*Footprint is expressed in global square metres (gm<sup>2</sup>),